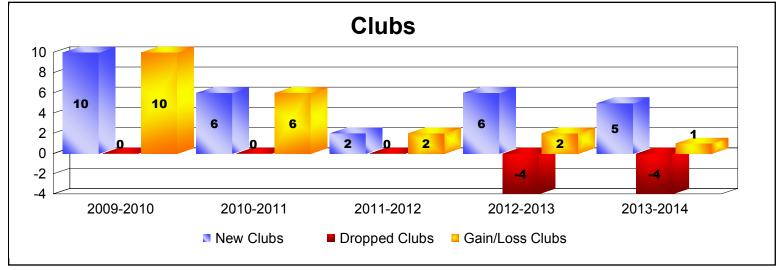
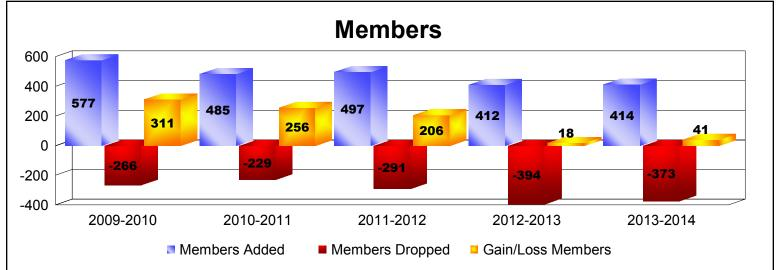
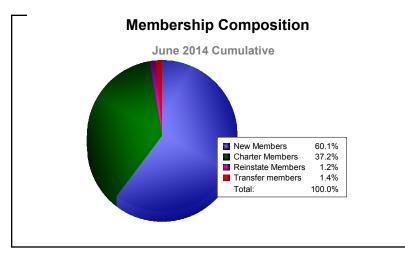
District 318 C

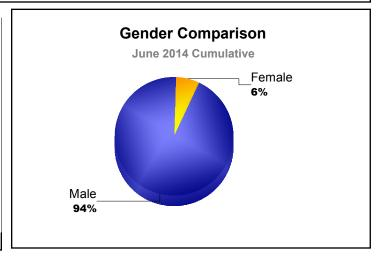
As of June 2014 Cumulative

Year	New Clubs	Dropped Clubs	Gain/ Loss Clubs	New Members	Charter Members	Reinstate Members	Transfer Members	Total Member Added	Total Members Dropped	Gain/ Loss Members
2009-2010	10	0	10	302	236	27	12	577	-266	311
2010-2011	6	0	6	324	139	21	1	485	-229	256
2011-2012	2	0	2	441	48	7	1	497	-291	206
2012-2013	6	-4	2	256	141	14	1	412	-394	18
2013-2014	5	-4	1	249	154	5	6	414	-373	41
Average	6	-2	4	314	144	15	4	477	-311	166









MBR0065 Page 1 of 1 9/2/2014 12:31:33PM